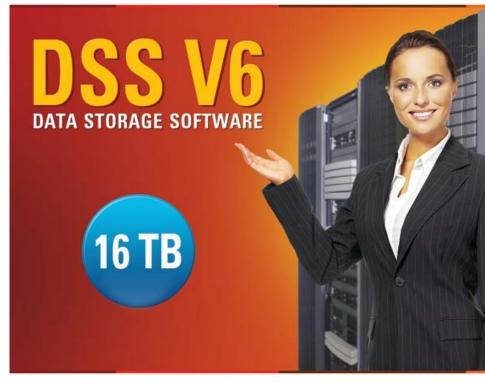
open-e

ENTERPRISE LEVEL STORAGE OS for EVERY BUSINESS

Backup Solutions with Open-E Data Storage Software (DSS V6)





Easy to use, GUI based management provides performance and security.



Reliable disk based backup and recovery, along with Snapshot capability enable fast and reliable backup and restore.



Easy to implement remote Replication, at block or volume level, enables cost-effective disaster recovery.



IP based storage management combines NAS and iSCSI functionality for centralized storage and storage consolidation.

Software Version: DSS ver. 6.00 up40

Presentation updated: September 2010

Different Backups opportunities using Open-E DSS



The storage market is still growing rapidly with the fast growth in the SMB market segment. There are three main areas of concern for the system administrator:

- Backing up and recovering the corporate data
- Enabling storage virtualization to reduce equipment and operating costs
- And providing disaster recovery solutions in case of a man made or natural disaster

Open-E provides a very different solution. We sell software only, no expensive, custom hardware.

This enables you to build the hardware solution at a price you can afford. The software is GUI driven and very easy to use and it is the most cost effective solution on the market.

Today stored data is doubling every 18 months. Nearly all organizations today are facing record data growth, making storage a front-and-center issue for corporations IT budgets, especially in this market, can not keep up with the demand. Customers are looking for a lower cost solution than what has traditionally been available. With new hard drives the technology cost per TB is coming down. Disk is replacing tape as the preferred backup media because of shrinking back up windows and Government regulations are also driving demand for the SMB.





DIRECTLY ATTACHED:

- Backup to a Tape Library
- Backup to a Tape Drive
- Backup to an another RAID controller
- Backup to an another RAID array (as note in 3nd presentation)
- Backup to a Dynamic Volume with:
 - ✓ USB drive
 - ✓ SATA drive
 - ✓ ATA drive

OVER A LAN:

- Backup to iSCSI Target Volume
- Backup to FC Target Volume
- Backup to third-party Backup Pool
- Backup to NDMP Enabled Server

OVER A WAN:

- Backup to iSCSI Target Volume
- Backup to NDMP Enabled Server





BACKUP OF OPEN (PERMAMENTLY IN USE) DATA

- Backup of virtual machines or database placed on an iSCSI target
- Backup of virtual machines or database placed on NAS share



OVER A LAN:

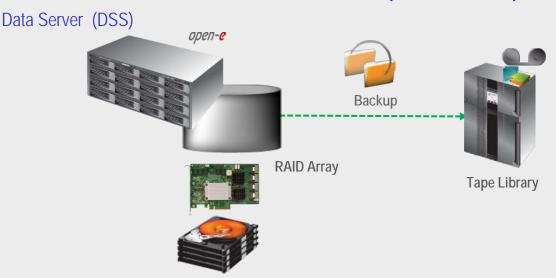
- Backup to NDMP
- Backup any system an iSCSI Target
- Backup any system an FC Target

OVER A WAN:

- Backup to NDMP
- Backup any system an iSCSI Target
- Backup any system an FC Target



Backup to the Tape Library



Data residing on DSS is backed up from RAID Array to Tape Library.

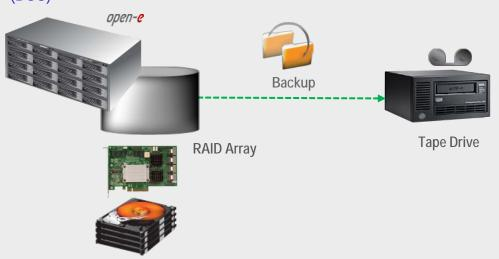
- Recommended Resources
 - Tape Library, Backup functions are built in the Open-E DSS
- Benefits
 - Local data availability
- Disadvantages
 - Natural disasters can destroy device





Backup to attached Tape Drive





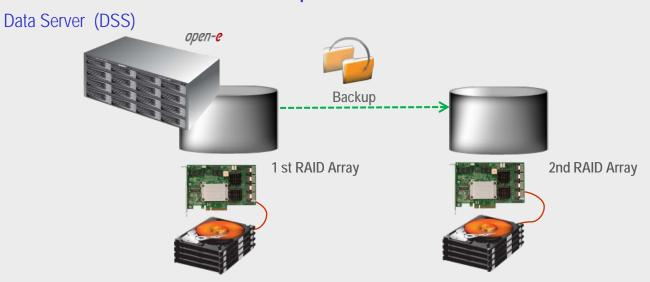
Data residing on DSS is backed up from RAID Array to Tape Drive.

- Recommended Resources
 - External or Internal Tape Drive, Backup functions are built in the Open-E DSS
- Benefits
 - Local data availability
- Disadvantages
 - Natural disasters can destroy device





Backup to an another RAID controller



Data residing on the DSS is backed up from 1st RAID Array to 2nd RAID Array using built-in Local Backup functions for NAS shares.

Recommended Resources

 Two RAID Controllers within in one system, Backup functions are built in the Open-E DSS (without additional requirements for hardware)

Benefits

- Low cost solution
- Local data availability

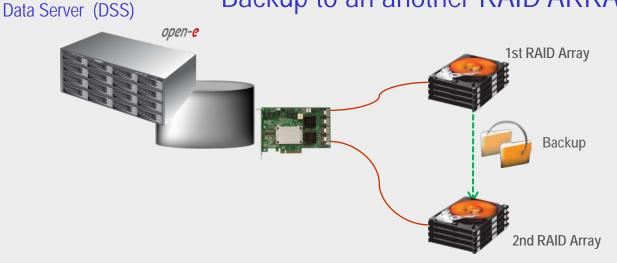
Disadvantages

In case of total disaster data and the backup can be lost





Backup to an another RAID ARRAY



Data residing on DSS is backedup from 1st RAID Array to 2nd RAID Array using the built-in Local Backup functions for NAS shares.

Recommended Resources

 Two RAID Arrays within in one system, Backup functions are built in the Open-E DSS (without additional requirements for hardware)

Benefits

- Low cost solution
- Local data availability

Disadvantages

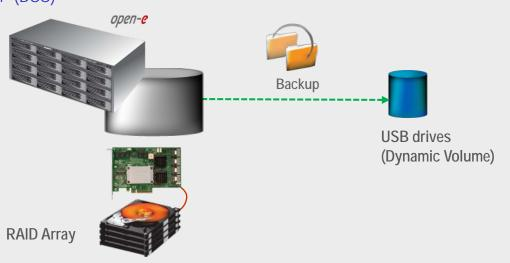
In case of total disaster data and the backup can be lost.





Backup to a Dynamic Volume with a USB Drive





Data residing on DSS is backedup from the RAID Array to USB Drive as a (Dynamic Volume) for NAS shares.

Recommended Resources

One or more USB drives, Backup functions are built in the Open-E DSS

Benefits

Local data availability

Disadvantages

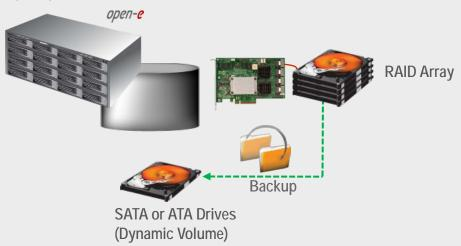
Natural disasters can destroy both machines





Backup to a Dynamic Volume with ATA or SATA Drives

Data Server (DSS)



Data residing on DSS is backedup from the RAID Array to ATA or SATA Drives as a Dynamic Volume for NAS shares.

Recommended Resources

One or more SATA or ATA Drives, Backup functions are built in the Open-E DSS

Benefits

Local data availability

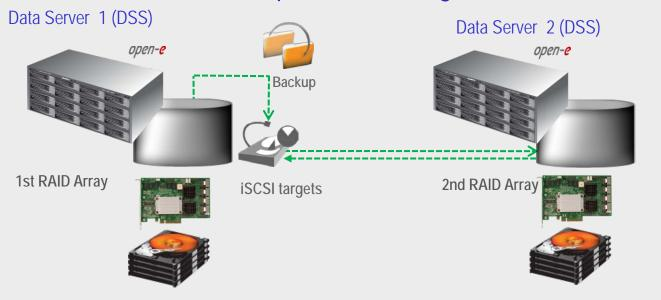
Disadvantages

Natural disasters can destroy machines





Backup to iSCSI Target Volume over a LAN



Data residing on DSS 1 is backedup from 1st RAID Array to the iSCSI target, available via the LAN on the DSS 2 using built-in Local Backup functions for the NAS share.

Recommended Resources

 Backup functions are built in the Open-E DSS (without additional requirements of hardware)

Benefits

- Data Redundancy over a LAN
- Local data availability

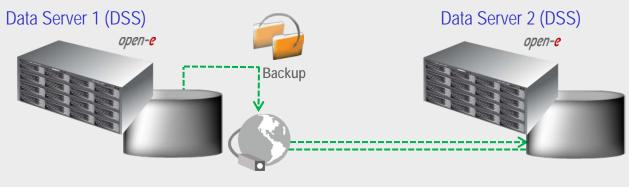
Disadvantages

Natural disasters can destroy both machines





Backup to FC Target Volume over a LAN



FC target volume

Data residing on DSS 1 is backed up from 1st RAID Array to FC target volume, available via the LAN on the DSS 2 using built-in Local Backup functions for the NAS share.

Recommended Resources

 Fibre Channel, Backup functions are built in the Open-E DSS (without additional requirements of hardware)

Benefits

- Data Redundancy over a LAN
- Local data availability

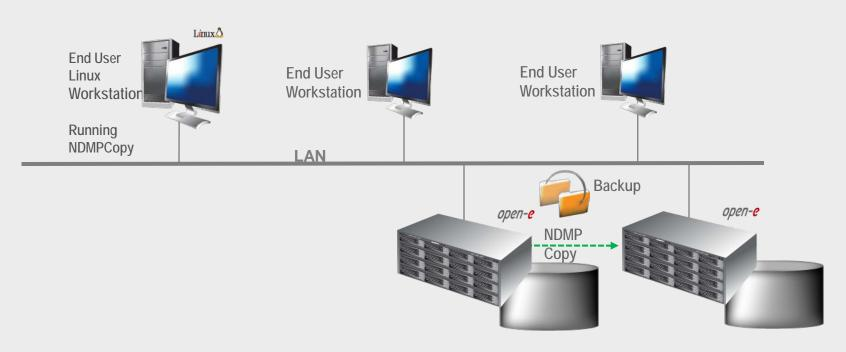
Disadvantages

Natural disasters can destroy both machines





Backup to NDMP Enabled Server over a LAN - using NDMP Copy



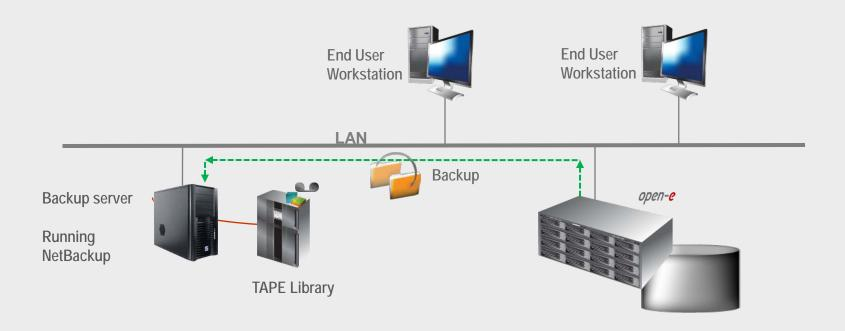
Server to server copy with NDMPCopy

The data can be moved between two DSS Servers using the NDMPCopy utility. With NDMPcopy, data is transferred directly from the source machine to the destination machine, and the NDMP host and network are not burdened with the extra load.





Backup to NDMP Enabled Server over a LAN - using NetBackup



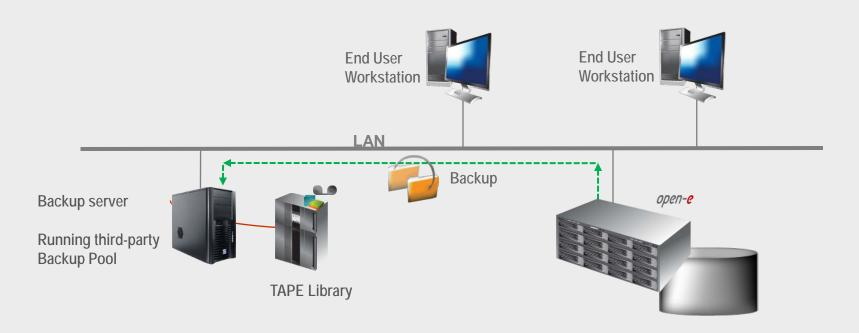
Backup & Restore with NetBackup® software

You can use the NetBackup® application to back up the data through the NDMP DATA interface. It is necessary to install the NetBackup® server and client software as explained in the original NetBackup® Installation Guide.





Backup to third-party Backup Pool over a LAN



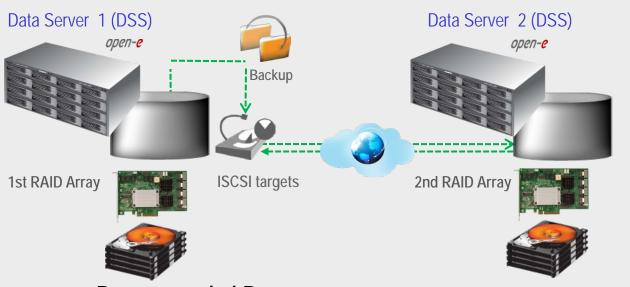
Backup & Restore with regular backup software

You can use third-party server with Backup Pool and perform backup/restore jobs and mount shares using SMB, NFS and AFP protocols. The iSCSI target can be used as well.





Backup to iSCSI Target Volume over a WAN



Data residing on DSS1 is backed up from 1st RAID Array to iSCSI target volume available via the WAN on the DSS 2 using built-in Local Backup functions for the NAS share.

Recommended Resources

Backup functions are built in the Open-E DSS (without additional requirements of hardware)

Benefits

- Data Redundancy over a WAN
- Maximum data safety

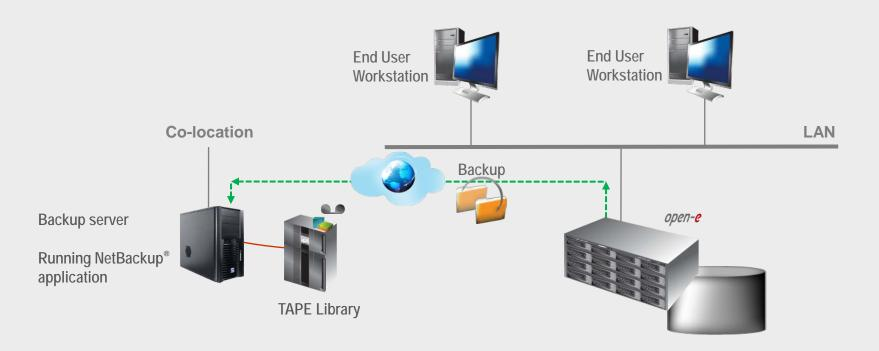
Disadvantages

High cost of WAN solution





Backup to NDMP Enabled Server over a WAN



Backup & Restore with NetBackup® software

You can use the **NetBackup**® application to back up the data through the NDMP DATA interface over a WAN. It is necessary to open the TCP port 10000 in both directions for the incoming and outgoing ports.





Backup of virtual machines or databases placed on an iSCSI target

You should use a snapshot of an iSCSI LUN to guarantee consistency with running virtual machines or databases.

• In case of a database please run the following step-by-step:

- Plan a few minutes for a maintenance window and shutdown the database.
- Start snapshot on the volume on which the database resides.
- Start the database again.
- The consistent snapshot of the database is available in the snapshot volume.
- Please run the backup software or just copy the database from the snapshot volume to an archive destination, while running the database this is in service on a live volume.

• In case of a Virtual machine please run the following step-by-step:

- Start the built-in virtual system snapshot of the virtual machine.
- Start the snapshot on the volume on which the virtual machine resides in.
- The virtual machine will include a consistent snapshot (made by virtual system) is available in the snapshot volume.
- Please run the backup software or just copy the virtual machine to an archive destination.
- In case of restore, please roll-back the virtual machine snapshot, as the only consistent state of the virtual machine is saved there.





Backup of virtual machines or databases placed on a NAS share

• In case of a database please run following step-by-step:

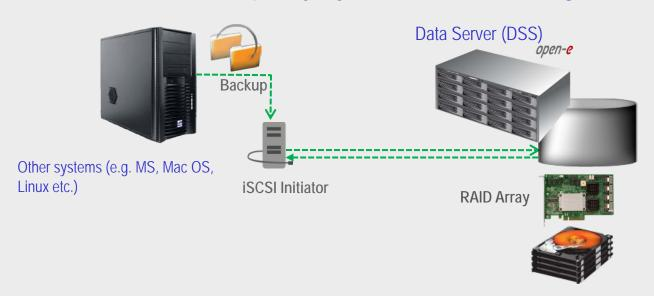
- Plan few minutes for a maintenance window and shutdown the database.
- Start snapshot on the volume on which the database resides.
- Start the database again.
- The consistent snapshot of the database is available in the snapshot volume.
- Please run the DSS built-in or third party backup software or just copy the database from the snapshot volume to an archive destination, while running the database is in service for the live volume.

■ In case of a Virtual machine please run following step-by-step:

- Start the built-in virtual system snapshot of the virtual machine.
- Start the snapshot on the volume which the virtual machine resides in.
- The virtual machine includes consistent snapshot (made by virtual system) is available in the snapshot volume.
- Please run the DSS built-in or third party backup software or just copy the virtual machine to an archive destination.
- In case of a restore, please roll-back the virtual machine snapshot, as the only consistent state of the virtual machine is saved there.



Backup any system on iSCSI Target over a LAN



Data is backed up from the other system to the iSCSI target via the LAN on the RAID Array of the Data Server (DSS).

Recommended Resources

 Backup functions are built in the Open-E DSS (without additional requirements of hardware)

Benefits

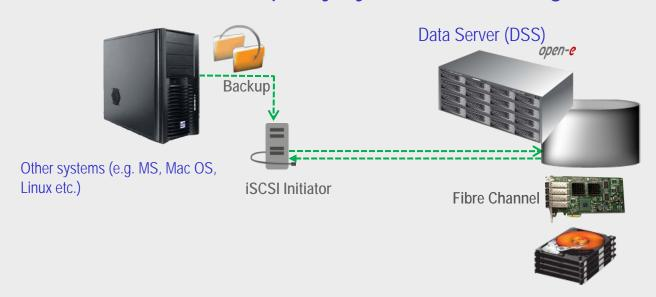
- Data Redundancy over a LAN
- Local data availability

Disadvantages

Natural disasters can destroy machine



Backup any system on FC Target over a LAN



Data is backed up from the other system to FC target via the LAN on the RAID Array of the Data Server (DSS).

Recommended Resources

 Backup functions are built in the Open-E DSS (without additional requirements of hardware)

Benefits

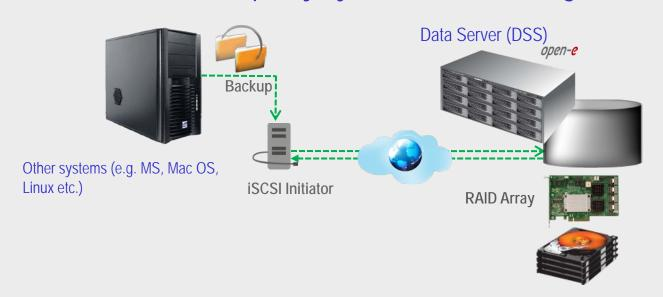
- Data Redundancy over a LAN
- Local data availability

Disadvantages

Natural disasters can destroy machine.



Backup any system an iSCSI Target over a WAN



Data is backed up from the other system to a iSCSI target via the WAN on the RAID Array of the Data Server (DSS).

Recommended Resources

Backup functions are built in the Open-E DSS (without additional requirements of hardware)

Benefits

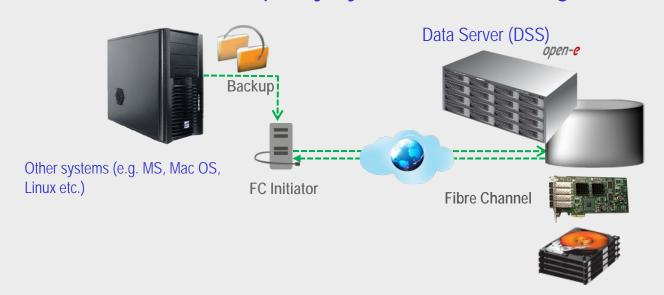
- Data Redundancy over a WAN
- Maximum data safety

Disadvantages

High cost of WAN solution



Backup any system to a FC Target over a WAN



Data is backed up from the other system to the FC target via WAN on the Fibre Channel of the Data Server (DSS).

Recommended Resources

Backup functions are built in the Open-E DSS (without additional requirements of hardware)

Benefits

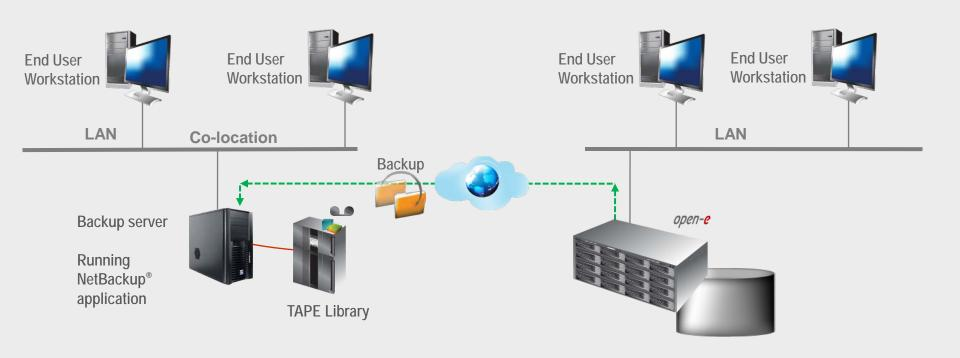
- Data Redundancy over a WAN
- Maximum data safety

Disadvantages

High cost of WAN solution



Backup to NDMP Enabled Server over a WAN



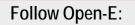
Backup & Restore with NetBackup® software

You can use the **NetBackup**® application to back up the data through the NDMP DATA interface over a WAN. It is necessary to open the TCP port 10000 in both directions for the incoming and outgoing ports.





Thank you!



twitter



facebook



